## **PMEX UPDATE**





Oil is currently in an uptrend but there is some room for a correction too. If price closes below 88.59 then it is anticipated to further fall for correction.

Anita.	GOLD	0.48%	BUY				
1Ds 869.9	GOLD		Entry	Stoploss	Take Profit		
PARSOLO PARSOLO	1,989.95		1975.09 - 1980	1,967.2	1997 - 2005		

The scrip is trading above its 50 DMA. The RSI resides at 69.

DREDIT SUIDED 1 OF PLATINUM BOULD 4499000	PLATINUM		BUY				
			Entry	Stoploss	Take Profit		
	897.2	-0.26%	893.25 - 893.34	891.09	902 - 909.39		

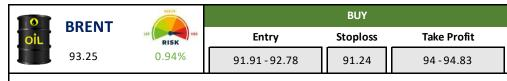
The scrip is trading above its 50 MA (4-hourly). The RSI resides at 47.

	COPPER	-0.45%	SELL				
			Entry	Stoploss	Take Profit		
	3.57		3.5873 - 3.5762	3.62	3.5575 - 3.5335		

The scrip is trading below its 50DMA. The RSI resides at 38.

DOV	053109	SELL				
DOV	RISK	Entry	Stoploss	Take Profit		
33,53	-0.04%	33695 - 33600	33,838	33428 - 33220		

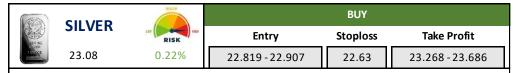
The index is trading below its 50 DMA. The RSI resides at 38.



The scrip is trading above its 50DMA. The RSI resides at 59.



Gas is approaching its 200MA support in 4H, whereas the overall momentum is bullish. Hence enter through confirmation



The scrip is trading above its 50MA (4-hourl). The RSI resides at 53.



The scrip is trading below its 50DMA. The RSI resides at 40.

	S&P 500	-0.15%	SELL				
			Entry	Stoploss	Take Profit		
	4,297		4320.62 - 4306.83	4,342	4283.19 - 4266.25		

The index is trading below its 50 DMA. The RSI resides at 38.

Abbasi and Company (Private) Limited

## PMEX UPDATE





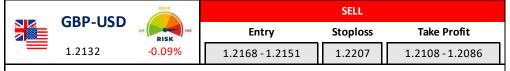
The index is trading below its 50 MA (4-hourly). The RSI resides at 41.

	•	,,				
ELID LICO	LEN RISK	виу				
EUR-USD		Entry	Stoploss	Take Profit		
1.0576	-0.03%	1.0552 - 1.0567	1.0522	1.0593 - 1.0618		

The index is trading above its 50 MA (4-hourly). The RSI resides at 47.

	USD-JPY		SELL				
	O3D-JP I	RISK	Entry	Stoploss	Take Profit		
	149.87	0.06%	150.14 - 149.98	150.66	149.67 - 149.35		

The index is trading above its 50 MA (4-hourly). The RSI resides at 60.



The index is trading below its 50 MA (4-hourly). The RSI resides at 39.

## **Major Headlines**

### Oil prices surge on SPR refill plans, Middle East fears persist

Oil prices rose sharply in Asian trade on Friday, extending a strong run of gains after the U.S. government outlined plans to begin refiling the country's strategic oil reserve, while concerns over supply disruptions in the Middle East also lent support. The Department of Energy (DOE) announced offers totaling 6 million barrels to be delivered between December this year and January 2024, as the Biden administration see more...

## Gold at 3-month high on no rate hike flag from Powell; MidEast USD/JPY holds steady after Japan's National CPI, remains below risk stavs

Gold kept its upward charge for a third day in a row Thursday The USD/JPY pair ticks higher during the Asian session on as the dollar tumbled on the lack of any immediate support from Federal Reserve Chair Jerome Powell for a rate in November, despite the continued threat of inflation. see more...

## US Jobless Claims Hit Nine-Month Low, Putting Pressure on Fed

Despite the expectations of increasing layoffs due to high US interest rates, American unemployment benefit applications have significantly dropped to a nine-month low of 198,000 last week. The new jobless claims fell from a revised 211,000 of the previous week, marking the first time they dipped below the 200,000 mark since mid-January. These figures indicate low job losses and a steady economy, contradicting see more...

# 150.00 intervention level

Friday and reverses a part of the previous day's modest retracement slide from the vicinity of the 150.00 psychological mark or over a two-week high. Spot prices..see more...

## EUR/USD remains depressed below 1.0600 mark amid a modest USD strength

The EUR/USD pair edges lower during the Asian session on Friday and moves away from a one-week high, around the 1.0615 region touched the previous day. The pair currently trades around the 1.0575 region, down less than 0.10% for the day, and is pressured by the emergence of some US Dollar (USD) buying, though lacks follow-through selling. see more...

### GBP/USD hovers below 1.2150 after retracing recent gains

GBP/USD retreats from the recent gains on risk-off sentiment, trading lower around 1.2130 during the Asian session on Friday. However, the pair faced upward support in the previous session from a weakened US Dollar (USD) following comments by Federal Reserve (Fed) Chairman see more...

Abbasiand Company (Private) Limited

## **ECONOMIC CALENDAR**



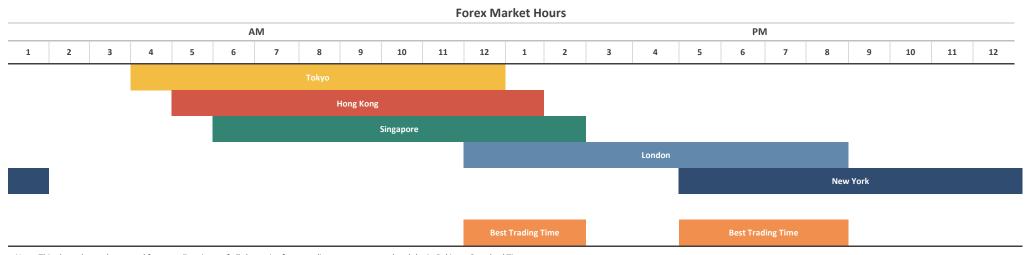
Event	Dates	Time	Currency	Importance	Actual	Forecast	Previous
Core Retail Sales (MoM) (Sep)	17-Oct-23	5:30 PM	USD	High Volatility	0.6%	0.20%	0.90%
Retail Sales (MoM) (Sep)	17-Oct-23	5:30 PM	USD	High Volatility	0.7%	0.30%	0.80%
GDP (YoY) (Q3)	18-Oct-23	7:00 AM	CNY	High Volatility		4.40%	6.30%
CPI (YoY) (Sep)	18-Oct-23	11:00 AM	GBP	High Volatility	6.7%	6.50%	6.70%
CPI (YoY) (Sep)	18-Oct-23	2:00 PM	EUR	High Volatility	4.3%	4.30%	5.20%
Building Permits (Sep)	18-Oct-23	5:30 PM	USD	High Volatility	1.473M	1.455M	1.541M
Crude Oil Inventories	18-Oct-23	7:30 PM	USD	High Volatility	-4.491M	-0.300M	10.176M
Initial Jobless Claims	19-Oct-23	5:30 PM	USD	High Volatility	198K	213K	209K
Philadelphia Fed Manufacturing Index (Oct)	19-Oct-23	5:30 PM	USD	High Volatility	-9.0	-6.4	-13.5
Existing Home Sales (Sep)	19-Oct-23	7:00 PM	USD	High Volatility	3.96M	3.89M	4.04M
Fed Chair Powell Speaks	19-Oct-23	9:00 PM	USD	High Volatility			

Source: Investing.com

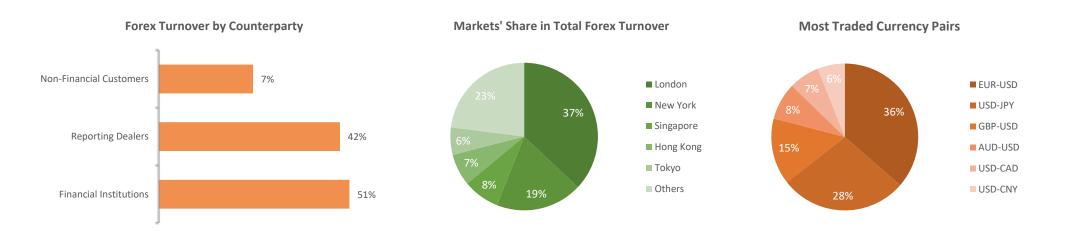
Abbasiand Company (Private) Limited

## **FOREX MARKETS' STATISTICS**





Note: This chart shows the normal forex trading times of all the major forex trading centers across the globe in Pakistan Standard Time.



Sources: ACPL Research, Forexmarkethours, Dailyfx, Ig

Abbasiand Company (Private) Limited 4

## **DISCLAIMER**

This report has been prepared by Abbasi and Company (Private) Limited and is provided for information purposes only. Abbasi and Company (Private) Limited (ACPL) is engaged in brokerage business of commodities futures in Pakistan and to provide the trading/ execution facility on Pakistan Mercantile Exchange (PMEX). There is risk of loss in trading in derivatives (futures). The author, directors and other employees of Abbasi and Company (Private) Limited and its affiliates cannot be held responsible for any loss in trading. Futures; futures on margin carries a high level of risk and may not be suitable for all investors. The high degree of leverage can work against the investor/ traders. Before deciding to invest in Commodity derivatives, you should carefully consider your investment objectives, level of experience, and risk appetite. The possibility exists that you could sustain a loss of some or all of your initial investment and therefore you should not invest money that you cannot afford to lose. You should be aware of all the risks associated with futures trading in commodities and other financial products. We take no responsibility for any loss made in investment on any instruments through us. In any event Abbasi and Company (Private) Limited, its affiliates, agents will not be liable to anyone for any loss made or action taken for investment/ trading. Abbasi and Company (Private) Limited, its affiliates, directors and employees cannot be held responsible for any loss in trading due to any problem in connectivity; failure of system; technical problem in the software or any other reason whatever.

All the reports/ recommendations/ trading calls/ opinions are advisory in nature and contains the opinions of the author, which are not to be construed as investment advices. The author, directors and other employees of Abbasi and Company (Private) Limited and its affiliates cannot be held responsible for the accuracy of the information presented herein or for the results of the positions taken based on the opinion

Derivatives trading involve substantial risk. The valuation of the underlying may fluctuate, and as a result, clients may lose their entire original investment. In no event should the content of this research report be construed as an express or an implied promise, guarantee or implication by, or from, Abbasi and Company (Private) Limited that you will profit or that losses can, or will be, limited in any manner whatsoever. Past results are no indication of future performance. The information provided in this report is intended solely for informative purposes and is obtained from sources believed to be reliable. Information is in no way guaranteed. No guarantee of any kind is implied or possible where projections of future conditions are attempted. Investments in securities market are subject to market risks, read all the related documents carefully before investing.

All rights reserved by Abbasi and Company (Private) Limited. This report or any portion hereof may not be reproduced, distributed, or published by any person for any purpose whatsoever. Nor can it be sent to a third party without prior consent of Abbasi and Company (Private) Limited. Action could be taken for unauthorized reproduction, distribution, or publication.

The research analyst, primarily involved in the preparation of this report, certifies that (1) the views expressed in this report accurately reflect his/her personal views about the subject commodity/index /currency pair and (2) no part of his/her compensation was, is or will be directly or indirectly related to the specific recommendations or views expressed in this report.

### **DISCLOSURE**

Following exchange rates are used to convert investment and profit values:

- USD/PKR: 279.00

- JPY/PKR: 1.86

To arrive at our Target Price, Abbasi & Company (Private) Limited uses following methods:

- Technical Analysis
- Fundamental Analysis

Furthermore, profit and returns are inclusive of all expenses including PMEX Fee, ACPL Fee & Sales Tax

#### RESEARCH DISSEMINATION POLICY

Abbasi & Company (Private) Limited endeavors to make all reasonable efforts to disseminate research to all eligible clients in a timely manner through either physical or electronic distribution such as email, fax mail etc. Nevertheless, all clients may not receive the material at the same time.

### PREPARED BY

Haroon Abdul Razzaq Phone: (+92) 42 38302028 Ext: 116

Email: haroon@abbasiandcompany.com

### RESEARCH DEPARTMENT

6 - Shadman, Lahore Phone: (+92) 42 38302028; Ext: 116, 117 Email: research@abbasiandcompany.com web: www.abbasiandcompany.com

### **HEAD OFFICE**

6 - Shadman, Lahore Phone: (+92) 42 38302028 Email: support@abbasiandcompany.com web: www.abbasiandcompany.com